



WHY PROJECT-BASED LEARNING?

- Engaging
- Critical thinking, collaboration, problem solving,
- Develop and apply language (and content) knowledge and skills in an authentic context of a project
- Opportunities for meaningful input, output, interaction, and feedback



In groups, write questions for a survey about people's health problems in your school or community.

HEALTH SURVEY



WHAT IS PROJECT BASED LEARNING?

"Project Based Learning is a teaching method in which students gain knowledge and skills by working for an extended period of time to investigate and respond to an authentic, engaging, and complex question, problem, or challenge."

(Buck Institute for Education)

https://www.pblworks.org/what-is-pbl




CHALLENGES

- Time
- Classroom management
- Control
- Support of student learning
- Technology use
- Assessment
- School resources: inadequate resources, inflexible schedules, incompatible technology

Eduling Speak Let's go places


A TEXTBOOK PROJECT

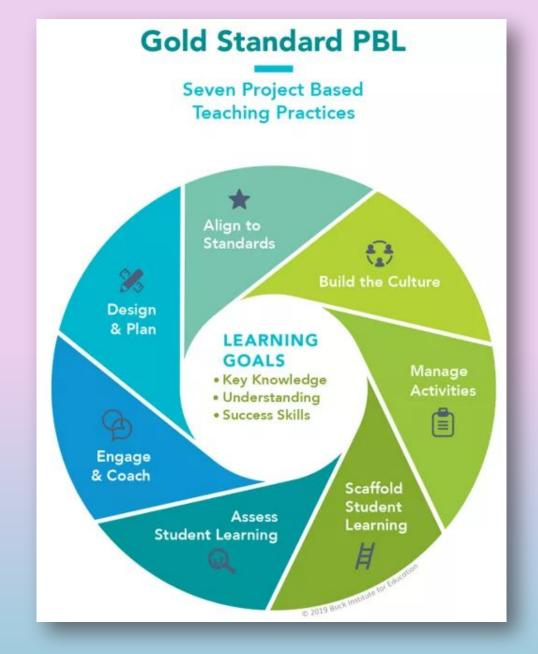






A TEXTBOOK PROJECT





A TEXTBOOK PROJECT

Eduling Speak Let's go places

Learning goals:

- Describing
- Discussing
- Writing

Challenge/Question:

Write about and illustrate your dream school

Activities/Tasks:

- Discuss and decide on the characteristics
- Write about the dream school
- Illustrate the writing
- Presenting the product



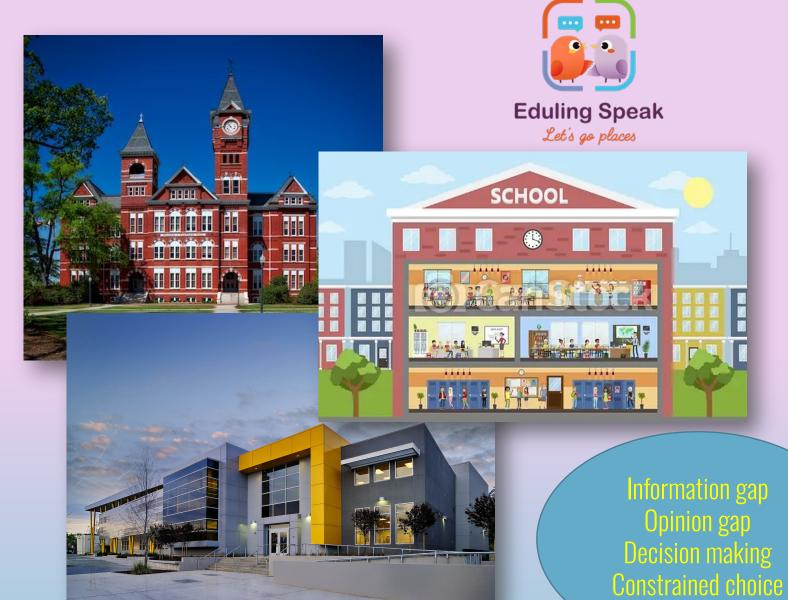
TASK 1: DISCUSS AND DECIDE ON THE CHARACTERISTICS





- 1. Give the handout to each group. Tell them that they need to complete it after their discussion.
- 2. Ask each student to write down 3-4 must-have facilities on their own
- 3. Ask them to share theirs in groups
- 4. Together they discuss and agree on five facilities and write them down on the handout

Decision-making task Free choice TASK 2: DESCRIBING AND ILLUSTRATING



- 1. Give each student a picture and ask them to study it carefully
- 2. Ask students to take turns to describe the picture
- 3. The group has to choose one picture as the cover based on the description only
- 4. Sts show their picture and the group decides again
- 5. If they are not happy with the picture, they can find another one on the internet at home.



Task 3: Write about their dream school

OTHER ACTIVITIES/ TASKS

Teacher Scaffolding and Support

- Provide a model (Can be done as a Dictogloss task)
- Help students to divide the work or write collaboratively
- Provide students with a structure/ frame
- Teach students how to give peer feedback



Task 4: Illustrate their writing

OTHER ACTIVITIES/ TASKS

Teacher Scaffolding and Support

- Give a model
- Teach students how to use PPT, Word Doc, Canva
- Teach students how to find images or give them time to draw
- Give feedback



Task 5: Present their final product

OTHER ACTIVITIES/ TASKS

Teacher Scaffolding and Support

- Ask students to rehearse their presentation
- Arrange a time for students to their products
- Publish their products



Reflecting/ Self-Assessing

OTHER ACTIVITIES/ TASKS

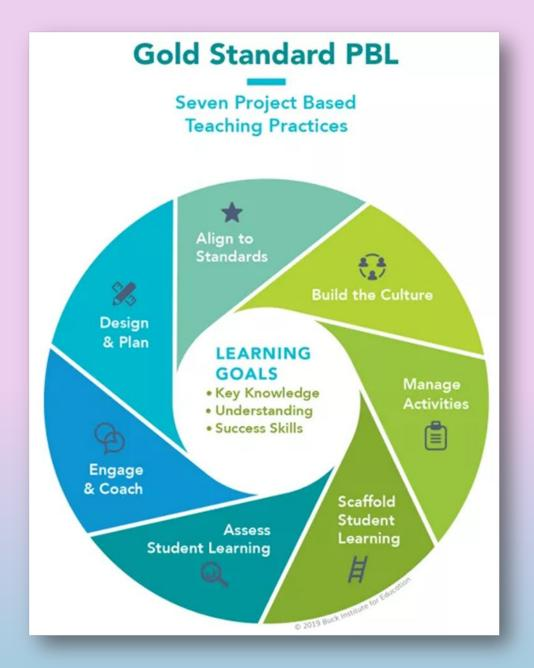
Teacher Scaffolding and Support

Create a form/work sheet to help students to reflect on or self-assess their project



ASSESSMENT

- Formative assessments during the project based on task outcomes
- Assessing the final product with a rubric



CONCLUSION

Projects are opportunities to engage learners in performing tasks that involve different language skills and move the focus away teaching bits and pieces of the target language commonly seen in traditional language teaching. Students actually do the talking, listening, reading, and writing.





THANK YOU

Email me: dr.linh.phung@eduling.org

Connect with me on FB: https://www.facebook.com/linh.t.phung/

Connect with me on Linkedin: https://www.linkedin.com/in/dr-linh-phu ng-179697a7/

Website: www.eduling.org

